



ANNUA Report





Board of Directors

Grace Bednarcik

Assistance League of Charlotte

Nicole Bostic Kennon

Simon Property Group

Chris Bowe

Atrium Health

Andy Clark US Foods

Karl Deily

Sealed Air Corporation

Jon Dimalanta TIAA

Kristof Duna MDI

Riley Fields Carolina Panthers

Rob Garofalo SunTrust

Ben Hawfield Moore & Van Allen, PLLC George Hechtel

Foodbuy

Hilton Herndon Food Lion

Travis Hubbard Advantage Solutions

Kevin HyramsSidereal Branding

James Jordan Charlotte Hornets

Amy Khenia-Davis Walmart

Vivian Lavaty Lavaty Solutions

Tommy Lloyd Fifth Third Bank

Betsy Mack Charlotte Hornets Foundation

Tom Marcham Mercedes Benz of South Charlotte Steve Marlier Retired, IBM

Angela McDermott

Karin McGinnis Moore & Van Allen, PLLC

Katherine Mora Retired

Patrick Mulkey Gordon Food Service

Jennifer Mulley Bank of America

Evan Nash Johnson & Wales University

Gale Pendergraph Retired, Nabisco

Christy Phillips-Brown Food Lion

Mike Restaino
Blue Cross Blue Shield of NC

Danna Robinson Harris Teeter

Abby Rollman Target

Joe Schoeneck The Wine Group

Sascha Struckmeyer Wells Fargo

Mark Teague Duke Energy

Ginny Tewey Retired

Jonathan Toms Smithfield

Bill Tripet CRVA

Paula Vincent Novant Health

Performance Highlights

Goal	Performance in 2020-2021	Increase Over the Last 18 Years	Average Increase Per Year
Pounds Distributed	82,228,085	828%	46%
Refrigerated Pounds*	48,585,034	467%	26%
Volunteer Hours	265,192	904%	50%
Programs to End Child Hunger	347	1,008%**	67%
Pounds from Food Drives	10,077,568	626%	35%
Mobile Pantries Conducted	525	362%	20%
Senior Programs	18	465%**	31%

^{*} Represents refrigerated pounds includes produce, meat and dairy

^{**} Represents 15 years of growth



2020-2021 Balance *Shee*t

Assets

_	
Net Fixed Assets	\$17,504,366
Donated Food	\$2,721,197
Unrestricted Funds	\$27,032,120
Receivables	\$450,288
Pledges Receivable & Investments	\$13,302,628
Prepaid Expenses	\$445,926
Total	\$61,456,525

Liabilities & Net Assets

Accounts Payable	\$502,185
Accrued Liabilities	\$181,757
Current Portion of Notes Payable	\$81,434
Subtotal Liabilities	\$735,376
Designated Funds	\$0
Undesignated Funds	\$37,417,722
Temporarily Restricted	\$6,617,957
Permanently Restricted	\$71,476
Subtotal Net Assets	\$44,107,155
Non-Current Liability Notes Payable	\$16,613,994
Total	\$61,456,525

While most of the food we distribute is donated, we have costs to transport and receive it, keep proper records, conduct appropriate inspections to ensure food safety, and sort and prepare the food for sharing with our partner agencies. Financial donations help to cover these costs.





SHFBM has over 800 partner agencies including soup kitchens, emergency pantries, homeless shelters, senior programs, and low-income daycares.







2020-2021 Income Statement

Revenues

\$120,964,310
\$18,210,666
\$1,093,577
\$1,721,256
\$7,895,031
\$139,956
\$168,996
\$150,193,792

Expenses

Food & Household Donated	\$123,264,972
Personnel	\$4,323,039
Administration	\$841,578
Food Purchases and Disaster	\$3,657,797
Operations	\$1,063,395
Depreciation	\$1,785,772
Transportation	\$1,400,146
Development	\$1,009,459
Total	\$137,346,158
Net Beginning Assets	\$16,477,636
Change in Inventory	\$11,342,480
Net Ending Assets	\$27,820,116

GIVING FOOD

Second Harvest Food Bank of Metrolina accepts donations from individuals, groups and food and retail industry partners. Fund and Food Drives are a fun and easy way to multiply your giving!

Every \$1 donated provides 7 pounds of food to neighbors in need.

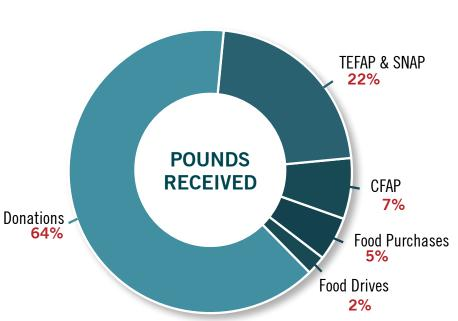


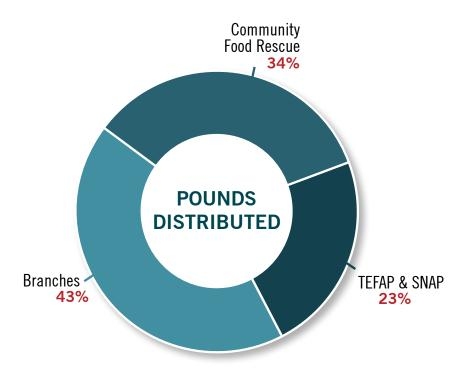


Food and fund drives provided the equivalent of more than 10 million pounds of food to neighbors in need.



2020-2021 Distribution Summary





GIVING TIME

There are many ways to get involved in ending hunger in our region. We could never accomplish all we do without each and every volunteer. Whether you can volunteer once a week, once a month or once a year; individually or with a group of 2 to 40; whatever your commitment, every hour of assistance helps us ensure our hungry neighbors will have food.





calculates volunteer time at \$25.98 per hour.









COVID-19 Our Response...16 Months Later








Sixteen months later, the impact of COVID-19 is still being felt throughout our 24 county service region in North and South Carolina. During the first 12 months, we encountered enormous increases in need, less donated food and fewer volunteers to help us keep children, seniors, families, veterans and pets fed.

Just as we were beginning to see some improvement in all of our numbers, a new Delta Variant materialized. Now we are starting to see again some of the same issues we encountered during the first 12 months.

It has become clear to all of us at Second Harvest that our work is far from over where this virus is concerned. We need your continued support and help as we navigate this next phase. We thank you for what we have accomplished so far and ask you to stay with us as we work to ensure no one in our region is hungry.

Thanks to you, in the past 16 months we have:











Anderson Warehouse 311 Alliance Parkway Williamston, SC 29697 704.376.1785

Catawba Branch 538 1st Ave. SW Hickory, NC 28601 704.376.1785

Main Warehouse

500-B Spratt Street Charlotte, NC 28206 704.376.1785

Rowan Branch

385 Airport Road Salisbury, NC 28147 704.376.1785

Spartanburg Branch 1503 Old Converse Road Spartanburg, SC 29307 704.376.1785



Thank V)ou

We are grateful for the support and contributions of everyone involved in our fight to end hunger!

SecondHarvestMetrolina.org | f y @ in







