



## ANNUA Report









#### Board of Directors

**Grace Bednarcik** 

Assistance League of Charlotte

**Chris Bowe** 

Atrium Health

**Christine Channels** 

Bank of America

Simon Clark

**Tecumseh Alternative Investments** 

**Amy Kihenia-Davis** 

Walmart

**Tammy DeBoer** 

Harris Teeter

Jon Dimalanta

TIAA

**Kristof Duna** 

MDI

Steve Evans

Smithfield

Kati Everett

Novant Health

**Riley Fields** 

Carolina Panthers

Rob Garofalo

Truist

Pete Guelli

**New York Giants** 

**Todd Hansen** 

US Foods

**Ashlee Harris** 

4Front Sales and Marketing

**George Hechtel** 

Foodbuy

Hilton Herndon

Food Lion

Travis Hubbard

Stategic Brands

**Kevin Hyrams** 

Sidereal Branding

James Jordan

Charlotte Hornets

**Vivian Lavaty** 

Lavaty Solutions

**Tommy Lloyd** 

Fifth Third Bank

**Betsy Mack** 

Charlotte Hornets

Steve Marlier

Retired

**Karin McGinnis** 

Moore & Van Allen, PLLC

Les Morelock

CapTech Ventures

**Patrick Mulkey** 

Gordon Food Service

**Evan Nash** 

Johnson & Wales University

**Gale Pendergraph** 

Retired

**Christy Phillips-Brown** 

Food Lion

Danna Robinson

Harris Teeter

Joe Schoeneck

The Wine Group

Sascha Struckmeyer

Wells Fargo

Mark Teague

**Duke Energy** 

Bill Tripet

Retired

Ken Wayman Elford

## Performance Highlights

Percent

Goal	Performance in 2023-2024	Increase Over the Last 21 Years	Average Increase Per Year
Pounds Distributed	88,809,452	834%	40%
Nutritional Pounds	54,738,178	482%	23%
Volunteer Hours	317,161	924%	44%
Programs to End Child Hunger	523	1,052%*	58%
Pounds from Food Drives	11,970,322	645%	31%
Mobile Pantries Conducted	592	374%	18%
Senior Programs	18	465%*	26%

<sup>\*</sup> Represents 18 years of growth



#### **Assets**

_	
Net Fixed Assets	\$16,869,475
Donated Food	\$1,671,496
Unrestricted Funds	\$11,295,358
Receivables	\$2,068,260
Pledges Receivable & Investments	\$33,365,032
Prepaid Expenses	\$387,377
Total	\$65,656,998

#### **Liabilities & Net Assets**

Accounts Payable	\$1,427,097
Accrued Liabilities	\$172,968
Current Portion of Notes Payable	<b>\$</b> 0
Subtotal Liabilities	\$1,600,065
Designated Funds	<b>\$</b> 0
Undesignated Funds	\$54,398,032
Temporarily Restricted	\$9,658,901
Permanently Restricted	\$0
Subtotal Net Assets	\$64,056,933
Non-Current Liability Notes Payable	<b>\$0</b>
Total	\$65,656,998

While most of the food we distribute is donated, we have costs to transport and receive it, keep proper records, conduct appropriate inspections to ensure food safety, and sort and prepare the food for sharing with our partner agencies. Financial donations help to cover these costs.





SHFBM has over 950 partner agencies including soup kitchens, emergency pantries, homeless shelters, senior programs, and low-income daycares.







#### 2023-2024 Income Statement

**Revenues** 

Donated Food & Household Products	\$144,696,940
Contributions & Grants	\$11,861,982
Shared Maintenance Fees	\$3,437,449
Fundraising	\$2,653,313
Government Revenues	\$6,475,596
Miscellaneous	\$8,173
Donated Facility	\$168,996
Investment Earnings	\$1,766,603
Total	\$171,069,052

#### **Expenses**

Food & Household Donated	\$146,077,991
Personnel	\$6,429,560
Administration	\$593,692
Food Purchases and Disaster	\$5,476,424
Operations	\$1,085,505
Depreciation	\$1,712,302
Transportation	\$1,592,474
Development	\$1,924,172
Total	\$164,892,120
Net Beginning Assets	\$57,880,001
Change in Inventory	\$6,176,932
Net Ending Assets	\$64,056,933

#### **GIVING FOOD**

Second Harvest Food Bank of Metrolina accepts donations from individuals, groups and food and retail industry partners. Fund and Food Drives are a fun and easy way to multiply your giving!

Every \$1 donated provides 7 pounds of food to neighbors in need.

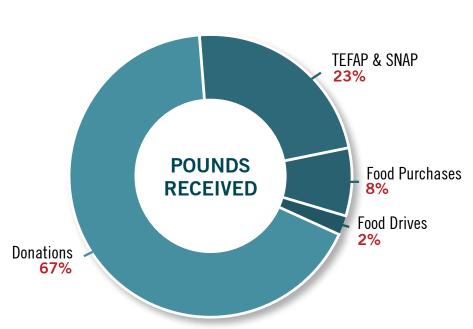


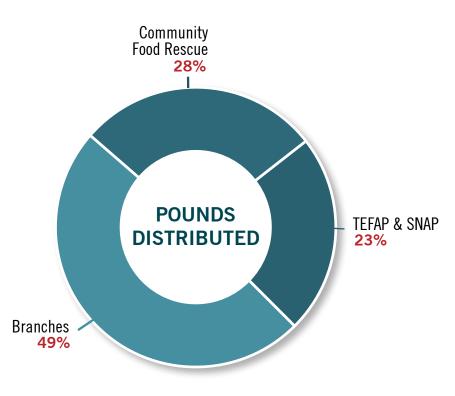


Food and fund drives provided the equivalent of more than 11 million pounds of food to neighbors in need.



### 2023-2024 Distribution Summary





#### GIVING TIME

There are many ways to get involved in ending hunger in our region. We could never accomplish all we do without each and every volunteer. Whether you can volunteer once a week, once a month or once a year; individually or with a group of 2 to 40; whatever your commitment, every hour of assistance helps us ensure our hungry neighbors will have food.














Anderson Warehouse
311 Alliance Parkway
Williamston, SC 29697
704.376.1785

Catawba Branch
538 1st Ave. SW
Hickory, NC 28601
704.376.1785

#### **Main Warehouse**

500-B Spratt Street Charlotte, NC 28206 704.376.1785 Rowan Branch

385 Airport Road Salisbury, NC 28147 704.376.1785 Spartanburg Branch 1503 Old Converse Road Spartanburg, SC 29307 704.376.1785



# Thankyou

We are grateful for the support and contributions of everyone involved in our fight to end hunger!

SecondHarvestMetrolina.org | f @ in @SHMETROLINA